









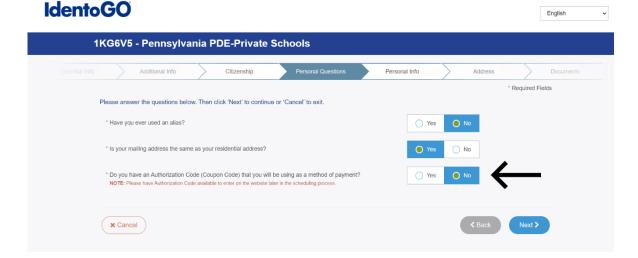
@BHAEducation



The FBI clearance

"A Non-Profit Health Care Foundation"

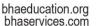
- 1. The FBI Clearance cost is \$23.85 and can be completed at: https://uenroll.identogo.com when registering for the FBI clearance please make sure you use code 1KG6V5. When you register you will receive a UE ID number, please contact Tammy Wilson, Human resources with that number so she can print out your results after you are fingerprinted. You can find a list of fingerprint sites in your area on the underlined site above.
- Once you are at the FBI Clearance website linked above enter the service code 1KG6V5
- 3. On the next page hit Schedule or Manage an Appointment.
- 4. Fill in all of your information on the Essential Info Page then hit Next.
- 5. Fill in all information on Additional Info page and hit Next.
- 6. Fill in all information on Citizenship page and hit Next.
- 7. On the **Personal Questions Page** be sure to select **NO** when asked if you have an **Authorization Code**. BHA **does not** provide one.



8. Once on the **Documents Page**, select the documents you will be bringing with you to your enrollment. Then hit Next.



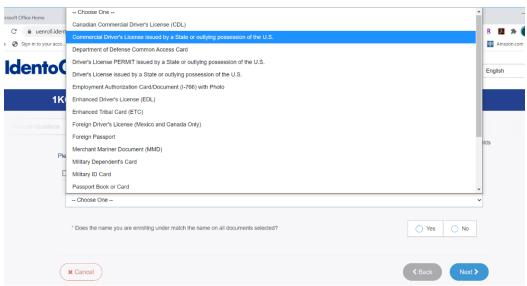
610-379-1266



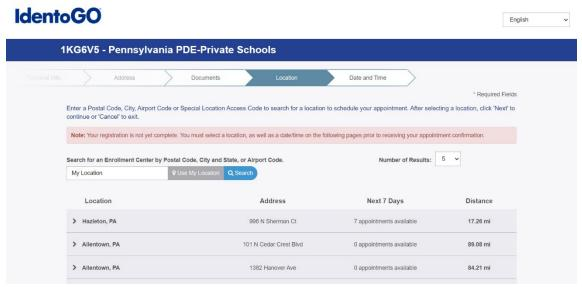


@BHAEducation





9. Once on the **Location Page** you will see a list of the different locations nearby that you can choose from. Select your location and hit Next.



10. You will then be at the **Service Summary Page** where you will fill in your final bit of information which includes payment information for your enrollment.





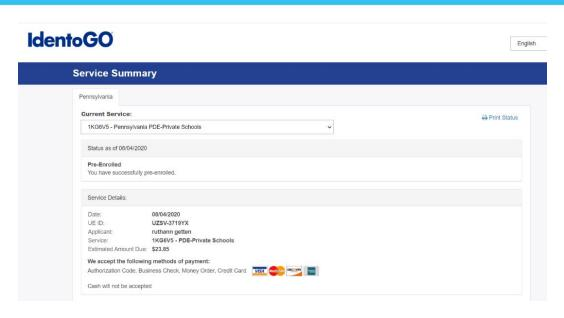


bhaeducation.org bhaservices.com



@BHAEducation





- 11. Once completed you will receive a UE ID #. This is the number you need to supply to Ruthann or the whole recipe you receive from the transaction.
- 12. This number will be used to view/print your results once you have been fingerprinted.